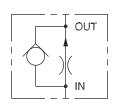
LLPC

Fixed, Free Reverse, Externally Ported Pressure-Compensated Flow Regulator Valve



IN-LINE





DESCRIPTION

A fixed cartridge valve designed to regulate flow regardless of load pressure. This valve is a restrictive-type flow regulator designed for low flow applications.

The male outlet port allows for quick installation into existing manifolds for meter-in control with free flow in the opposite direction.

OPERATION

The LLPC maintains a constant flow within specified accuracies from inlet to outlet regardless of downstream load pressure. When flow produces a minimum predetermined pressure differential across the compensator spool control orifice, the spool shifts against the spring force to throttle the flow and maintain the flow setting. In the reverse direction the spool shifts to permit free flow.

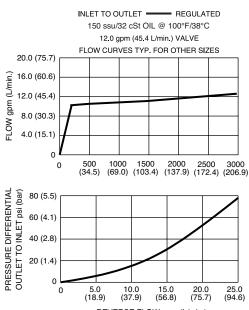
FEATURES and BENEFITS

- Pressure-compensated.
- Quiet response.

SPECIFICATIONS

Free-reverse.

PRESSURE DROP VS. FLOW



REVERSE FLOW gpm (L/min.) (24 GPM valve with control orifice)

Operating Pressure: 3000 psi (207 bar) Available Flow: 8 gpm (30.3 lpm) 12 gpm (45.4 lpm) 17 gpm (64.3 lpm) 24 gpm (90.8 lpm) Flow Tolerances: All valves +5%-15%

Temperature: -30°F to +250°F (-35°C to +120°C) **Recommended Filtration:** ISO 17/15/13 **Fluids:** Mineral-based fluids.

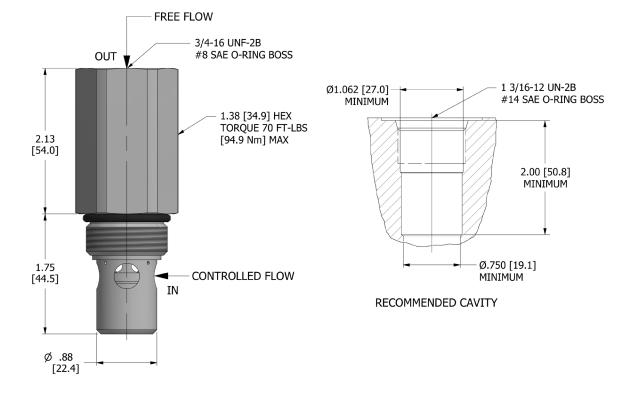
For other fluid compatibility, consult factory. **Cavity:** See page 4.14.2

4.14.1

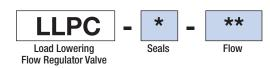


Fixed, Free Reverse, Externally Ported Pressure-Compensated Flow Regulator Valve

DIMENSIONS Inches [Millimeters]



HOW TO ORDER



Seals		Seal Kit	Flow @ 1500 psi (103.4 Bar)	
N	Buna N	(1) 10031-32	8	8.00 gpm (30.3 lpm)
			12	12.00 gpm (45.4 lpm)
			17	17.00 gpm (64.3 lpm)
			24	24.00 gpm (90.8 lpm)

All variations may not be configurable. Minimum order quantities may be required on other models. Contact Deltrol Fluid Products for complete details.